Social

Environment

Summary

Why the topic is material	Contributing to regional and global environmental conservation is a pivotal mission of the Daigas Group, which conducts business mainly in the field of energy. Being seriously aware of the close linkage between all its activities and the environment, the Daigas Group will respond to environmental issues, including climate change, develop and promote innovative technologies, address the most critical challenge of working out low-carbon/carbon-neutral energy solutions, and achieve more efficient use of energy, raw materials, and other resources. In March 2017, the Daigas Group unveiled Long-Term Management Vision 2030, which shows the Group's vision for FY2031, and Medium-Term Management Plan 2020. Under these, we have devoted active efforts to helping increase the use of natural gas, developing and facilitating more widespread use of highly efficient equipment, including fuel cells, offering customers proposals for the use of energy-saving products and services, and introducing renewable energy. The Daigas Group nuverled Long-Term Neutral Vision in January 2021, and Medium-Term Management Plan 2023 in March of the same year. Thus, the Group indicated its aim to become carbon neutral by 2050 by decarbonizing the raw materials of city gas through methanation* using renewable energy and hydrogen and by decarbonizing power sources through introduction of renewable energy. In Addition to conventional efforts to expand the use of natural gas. In March 2023, we announced the Daigas Group Energy Transition 2030 (ET2030), in which we presented to our stakeholders the overall picture of the transition path toward low-carbon/carbon-neutral energy solutions and the Group's specific initiatives and solutions for our customers toward 2030. We have positioned climate change as one of our material issues.
	Specific initiatives

Policy and promotion system

To achieve our medium- to long-term vision, measures, and targets in the environmental field and in line with the Daigas Group Environmental Policy and other bylaws, important environmental matters are monitored by the ENV Environment Subcommittee and the ESG Committee, reported to and deliberated by the ESG Council (Management Meeting), and submitted to the Board of Directors.

	Items to be addressed	Sp	ecific initiatives			
Environmental management/ Environmental targets	 Strengthening environmental governance Maintenance and continuation of the environmental management system Follow-up and raising awareness toward achievement of environmental targets Enhancing environmental compliance 	 Initiatives undertaken in FY2023.3 Continued operation of the environmental management sy Monitored the environmental impacts in the value chain Developed environmental human resources through e-lear 				
		Environmental targets KPIs based on the materiality	FY2023.3 results			
• Carbon I	Carbon neutrality	CO ₂ emissions of the Daigas Group	25.98 million t 25.05 million t *Emissions in domestic supply chain (Scopes 1, 2 and 3)			
Climate change measures/	• Reduction of CO ₂ emissions from the Group's own business activities	Percentage of renewables in our power generation portfolio in Japan	13.0%			
Disclosure based on the TCFD Recommendations	 Reduction of CO₂ emissions from customers' activities and their value chains Contribution to CO₂ emissions reduction in 	Contribution to developing renewables capacity on a global basis	2.11 GW			
	society as a whole	Avoided emissions (Baseline: FY2017.3)	3.86 million t			
	Materiality Climate change	Initiatives undertaken in FY2023.3 • Operating LNG carriers efficiently and increasing the use of low-emission vehicles • Accelerating low-carbon/carbon-neutral solutions by using natural gas and facilitating more widespread use of highly energy and high-value-added equipment • Providing environmental value by disseminating high-quality solutions in the fields of information, real estate, and material				

Social

	Items to be addressed	Specific initiatives
Contributing to creating a resource recycling society	 Promoting 3R efforts in business activities Promoting 3R efforts in the value chain Plastic resource recycling activities Response to water risks Chemical substance management in business activities 	 Environmental targets (every year until FY2031.3) Osaka Gas (including Network Company and core energy business companies) (1) Final disposal rate of industrial and general waste: 2% or less, (2) Final disposal rate of soil excavated during piping works: 1% or less, (3) PE pipe recycling rate: 100%, (4) Gas meter reuse rate: 98% or more Affiliates (1) Finals disposal rate of industrial and general waste: 4% or less Promoting 3R efforts concerning used equipment collected from customers or business activities Initiatives undertaken in FY2023.3 Osaka Gas (including Network Company and core energy business companies) (1) Final disposal rate of industrial and general waste: 1.0%, (2) Final disposal rate of soil excavated during piping works: 0.1%, (3) PE pipe recycling rate: 100%, (4) Gas meter reuse rate: 98.7% Affiliates (1) Final disposal rate of industrial and general waste: 3.6% Water usage reduced through water saving in operations Response to CDP
Biodiversity	 Promoting ecosystem conservation efforts Efforts to minimize impact on natural capital 	Environmental targets (every year until FY2031.3) • Paying due attention to biodiversity in business activities in line with the Daigas Group Biodiversity Promotion Policy Initiatives undertaken in FY2023.3 Continued efforts to avoid or reduce impacts on biodiversity in the value chain • Management of ballast water • Conservation of native seeds, seedlings, and rare species • Utilization of native seeds and seedlings in urban development business • Reduced excavated soil due to non-excavating method • Education and training on biodiversity provided for local communities and customers
Development of environmental technology	 Contribution to carbon neutrality Utilization of unused energy 	Environmental targets (every year until FY2031.3) Facilitating the development of technologies that will contribute to realizing a low-carbon or decarbonized society and provide a strong business foundation Initiatives undertaken in FY2023.3 • Promotion of development of methanation technology, etc. • Promotion of development of hydrogen/ammonia combustion technology, etc. • Sale of radiative cooling materials
Green procurement and purchase Please see (P.89	Promotion of green procurement and purchase	Environmental targets (every year until FY2031.3) Promoting green purchase, the Green Partner Initiative,* etc. in cooperation with business partners *A system for evaluating proactive environmental initiatives such as building an environmental management system and obtaining certification Initiatives undertaken in FY2023.3 • 85 suppliers registered with the Green Partner Initiative

032

Environmental Governance Promotion Structure

To carry out appropriate and robust activities toward sustainability under the leadership of the Representative Director and President, the Daigas Group has established the ESG Council, which comprises executives and deliberates sustainability action plans and reports, and the ESG Committee chaired by the Head of ESG Promotion (Representative Director and Vice-President), who supervises the Group's sustainability activities. The ESG Promotion Committee meets four times a year to discuss and report to the Board of Directors on important matters, including the status of performance against ESG management targets related to sustainability and business plans that are expected to have a significant financial impact due to climate change.

In addition, the Environment Subcommittee has been set up to advance environmental management in coordination with the ESG Committee. Under the supervision of the Head of ESG Promotion, Osaka Gas operates a company-wide integrated environmental management system (EMS) based on ISO 14001 to ensure that all employees reduce the environmental impact of our business activities and comply with environmental laws and regulations.

Domestic Daigas Group companies also operate under EMS standards, such as ISO 14001 and the Daigas Group Environmental Management System and others.

Environmental Management Promotion Structure



How the Daigas Group's Environmental Management System Works

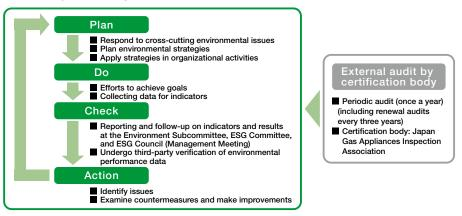
Governance

To reduce the environmental impact of its Group-wide business activities in line with the Daigas Group Environmental Policy, the Daigas Group has set medium-term environmental targets in its Long-Term Management Vision 2030 and other plans and manages progress in achieving the targets. The environmental targets include those for CO₂ emissions reduction, more widespread use of renewable energy, waste reduction and recycling, and the reduction of excavated soil for final disposal. We also annually calculate GHG emissions that affect climate change from the activities throughout our Group's value chain and use that data to advance our efforts to reduce GHG emissions. These targets and the results of our efforts to achieve the targets are managed by following a PDCA (plan-do-check-act) cycle, which utilizes the mechanism of the EMS.

Please see D P.45, P.47 for information on the climate change-related framework.



PDCA Cycle utilizing the Mechanism of EMS



Remuneration system for executives with environmental value taken into account Osaka Gas at its Board of Directors meeting held on December 23, 2021 resolved that remuneration for the executives would reflect the ESG indicators achievement coefficient of the previous fiscal year in order to help improve short- and medium- to long-term improvements in corporate value. In the environmental field, the ESG indicators achievement coefficient takes into account how much the target for CO₂ emissions reduction has been achieved for achieving carbon neutrality. The resolution took effect with remuneration for July 2023 and thereafter, paid based on the results for FY2023.3

FIRS

Osaka Gas introduced the concept of "Environmental Management Efficiency" in 2003, which is used to quantify the environmental impact of business activities by converting environmental impacts per volume of gas produced into monetary values. In addition, from FY2022.3, we have adopted internal carbon pricing (ICP) to identify the carbon impact of our invested projects. From FY2024.3, we also reference ICP when making decisions on new investments in business fields that have a large carbon impact.

ISO 14001 Certification Acquisition Status

In FY1998.3, Osaka Gas launched efforts to acquire certification of each business unit's compliance with ISO 14001, a set of international standards for EMSs, resulting in seven business-unit-specific EMSs covering the entire Company by FY2006.3. In FY2007.3, the Company began to work to integrate all the different EMSs into a unified one and obtained certification of its Company-wide compliance with ISO 14001 in December 2007. Since 2009, the Company has undergone triennial ISO 14001 renewal audit and has continued to obtain integrated certification in response to organizational restructuring, including the transfer of functions to three Core Energy Business Companies in 2020 and Osaka Gas Network Co., Ltd. in 2022.



Certificate of Registration for ISO14001

External audit meeting for renewal of ISO 14001 certification

All affiliates in Japan completed EMS building and certification

As a general, all affiliates in Japan have constructed and operate an EMS, and these efforts are based on the Group common rules "Environmental Management Rules."

The EMSs introduced by affiliate companies include ISO 14001 and an EMS established under the leadership of local governments as well as the Daigas Group Environmental Management System (OGEMS), a voluntary EMS that functions in a similar way to such an EMS.

Violations of Laws and Fines

During FY2023.3, Osaka Gas did not impose any administrative sanction due to the violation of environment-related laws.

Osaka Gas Certified as the Eco-First Company

On April 5, 2023, Osaka Gas was certified as an Eco-First company by the Minister of the Environment. Under this certification program, companies declare Eco-First Commitments, which are commitments to advanced and unique environmental conservation activities that have ripple effects, and the Minister of the Environment certifies environmentally advanced companies in each industry. ECO

We are the first Eco-First company in the enerav industry.

Social



Environmental Communication

Environmental education

Various events during the Environment Month



From left, Masataka Fujiwara, President of Osaka Gas: Miki Yamada, State Minister of the Environment (Job titles are as of the time of the certification ceremony.)

Every year in June, designated as Environment Month, employees of the Daigas Group engage in various environmental activities. Among them are energy-saving efforts at offices, environmental preservation activities, environmental education both inside and outside the Company, and participation in regional environmental events such as cleaning activities. By participating in these activities, each and every employee comes to recognize the great connection existing between his or her activities, and their impact on the environment. Such activities provide the Group with opportunities to continue efforts to build an environmentally harmonious society.

E-learning and collective training programs for employees

The Daigas Group provides e-learning and collective training programs as part of operating the environmental management system to ensure that employees are capable of keeping up with the environmental initiatives.

In the ISO Environmental Education Course via e-learning, employees learn basic knowledge about the environment, details of group initiatives, and knowledge E-learning of environmental laws and regulations.



In addition, in collective training programs, employees learn about the latest trends in environmental issues and practical examples of initiatives, increasing their awareness of the environment.

Environmental awareness-raising activities

Environmental communication based on the assets we have accumulated through

business activities

As a corporate group operating in a community-based manner, the Daigas Group believes that its good relationships with local communities is an indispensable foundation for its management. In addition to disseminating knowledge on energy conservation and information useful for familiar energy conservation activities through media such as the "My Osaka Gas" membership site, we are also striving to foster the next generation through "energy and environmental education" and other programs that leverage the resources the Group has cultivated through its business activities.

Contents	Introducti	on	Managen	nent E	nvironmental	Social	G	overnance	ESG Data
vironmenta	I Impact through	out	the Daigas Gr	oup Value C		d party A third-party verifi	ication has be	een conducted l	oy Bureau Veritas Japan Co
Main material	s and fuels		Amount of ene	rgy used				Sales vo	lume of main products
	6,488 thousand tons		City gas (inc	,232 million m ³				Gas	6,845 million m ³
Amount of LNG	The figure above includes the amounts of the items listed below:		Purchased electricity	ue has yet to be adjusted) 493 million kWh	_			Electricity	15,883 million kWh
procured	 Materials of city gas Fuels at LNG terminals 			3.568 TJ	_				
	 Fuels for power generation by Group companies 		Amount of veh		—				
LPG used for calorific			Gasoline 1	,553 kl	_				
adjustment of city gas	210 thousand tons		City gas	31 thousand m ³	—				
			Diesel	699 kl	_				
			LPG	4 thousand m ³	_				
	\checkmark								\sim
	of materials and fuels y companies outside the Group)		Business activiti	ies by Osaka G		es, waste disposal ties by companies outside the	e Group)	Use	at customer site
LNG, natural g			City gas production/ supply	Business office	Commu business		sal	City ga	s Gas appliances
City gas use/powe generation use/ marketing use	er City gas use/ marketing use		Power generation	Heat supply	Produ		f	Electrici	ty Chemical products
	Other purchased goods		LBS business	Others*	Outlets provid	ling sales		LNG	Services
Coal, biomas	 capital goods/gas equipment 		* Engineering/energy servi service/R&D etc.	ices/renovation/maintenar	support to O	saka Gas			

GHG (scope 3^{*2})

Emissions (1,000 t-CO2e) 99

GHG emissions due to energy consumption arising from various activities, including commuting of employees, business trips, transportation of products, business activities at outlets that provide sales support to Osaka Gas, disposal of own waste, disposal of product waste, and leasing of assets.

GHG (scope 3*1)

	Emissions (1,000 t-CO ₂ e)
LNG, natural gas	3,362
LPG, coal, biomass	192
Other procurement items	1,051
Total	4,606

Breakdown of Scope 3 categories

- *1 Category 1-4 (purchased products, capital goods, fuel procurement, upstream transportation)
- *2 Category 5-7, 9, 12-14 (waste, business trips, commuting, leased assets, product shipment, end-of-life treatment of sold products, franchises)
- *3 Category 11 (use of sold products)

GHG (scope 1 and 2)

	Emissions (1	,000 t-CO ₂ e)
	Scope 1	Scope 2
City gas production	34	82
Business office (including supply)	16	15
Power generation	3,869	21
Heat supply	56	34
LBS and others	431	172
Total	4,406	324

Waste

	Generated	Recycled
General waste	1,103 t	96%
Industrial waste	101,654 t	96%
Excavated soil	580,000 t	100%
PE pipe	137 t	100%
Used gas appliances recovered	1,569 t	86%

Amount of water intake and water discharge Stated on D P.49

GHG (scope 3^{*3})

	Emissions (1,000 t-CO ₂ e)
Combustion of city gas	15,675
Combustion of LNG	867
Total	16,542

Companies subject to the calculation of GHG emissions: 63 companies in total, including Osaka Gas Co., Ltd. and 62 companies among 154 consolidated subsidiaries. Those housed in office buildings as tenants and whose environmental data are difficult to grasp and whose environmental effects are minimal are not subject to such calculation. Also excluded from the calculation are overseas companies, except two companies.

Please refer to P.35 for CO₂ emission factors used.

034

Social

035

■ CO₂ emission factors used (GHG scopes 1 and 2)

- Electricity: 0.65 kg-CO₂/kWh (Average emission factor of thermal power plants in FY2014.3, stipulated in the Plan for Global Warming Countermeasures issued by the government in 2021)
- City gas: 2.29 kg-CO₂/m³ (based on Osaka Gas data)
- Others: Factors listed under the Law Concerning the Promotion of Measures to Cope with Global Warming

Sources of emission factors used for calculating CO₂ emissions (GHG scope 3)

- Production and transmission of city gas: "Life cycle evaluation of city gas" on the website of the Japan Gas Association
- Production and shipment of LNG: Calculation of life cycle greenhouse gas emissions of LNG and City Gas 13A (papers presented at research presentation meetings of the 35th Meeting of the Japan Society of Energy and Resources, June 2016)
- Production and shipment of LPG and coal: Future forecast for life cycle greenhouse gas emissions of LNG and City Gas 13A (Energy and Resources, Vol. 28, No. 2, March 2007)
- Other main emission factors: Emission factors for calculating supply-chain greenhouse gas emissions, etc. (Database Ver. 3.3) published in March 2023 by the Ministry of Environment

LCA comparison of GHG emissions by fossil fuel (CO₂ equivalents)

The chart below uses life cycle assessment (LCA^{*1}) to show a comparison of fossil fuel greenhouse gas emissions (as carbon dioxide equivalents), covering all processes from production to combustion. LNG is the cleanest energy of all fossil fuels in terms of GHG emissions.

Greenhouse gas emissions comparison (g-CO₂/MJ, Total Calorific Value)

	Coal*2	Oil*2	LPG*2	LNG*2	City gas 13A*³
Production	4.58	4.06	4.94	8.62	7.57
Transport	1.71	0.79	1.80	1.83	1.48
Domestic manufacturing	_	_	_	_	0.48
Infrastructure	0.11	0.08	0.11	0.05	0.34
Combustion	88.53	68.33	59.85	49.40	50.96
Total	94.93	73.26	66.70	59.90	60.83
Ratio	160	122	111	100	

*1 LCA

Life Cycle Assessment. A comprehensive quantitative method of survey, analysis, and evaluation for best assessing the amount of environmental impact of products and services. The assessment covers all processes related to products and services from resource extraction to waste disposal including production, transportation, consumption, recycling, and disposal.

*2 Source

Future Forecast for Life Cycle Greenhouse Gas Emissions of LNG and City Gas 13A (Energy and Resources, Vol. 28, No. 2, March, 2007)

*3 Source

Emission factors related to the production and transportation of city gas: "City Gas's Life Cycle Assessment" on the Japan Gas Association's website However, for domestic manufacturing, the figures are based on the Company's emissions in FY2023.3.

036

Environmental Accounting

FY2023.3 results of environmental accounting

In FY2001.3, we introduced environmental accounting, which we see as an important tool for quantifying environmental costs and economic benefits toward more efficient environmental activities and continuous enhancement of our environmental performance. Environmental conservation costs—both environmental investment and expenses—for FY2023.3 decreased from the previous fiscal year mainly due to decreases in the amount of green purchasing and the environmental R&D-related costs. In terms of internal economic effects, cost reduction progressed due to reducing and recycling excavated soil.

We will continue to follow up on our environmental initiatives in monetary terms to ensure efficient environmental investment and expenses.

(1) Environmental conservation costs

	E	nvironmental conservation costs item	Inves	tment (millioi	n yen)	Exp	ense (million	yen)
		Details	FY2021.3	FY2022.3	FY2023.3	FY2021.3	FY2022.3	FY2023.3
	Global environment	Capital investment in and management and labor costs incurred by energy conservation, efficient energy use, the protection of the ozone layer, etc.	111	216	48	692	577	597
In-house activities	Pollution prevention	Capital Investment in and management and labor costs incurred by the prevention of air, water, and noise pollution	61	54	6	85	49	31
	Resource recycling	Capital investment in and management and labor costs incurred by the reduction and recycling of excavated soil, waste management, etc.	2	0	2	29	32	20
	Environmental management	Costs of green purchasing, environmental education, the development of environmental management systems, the operation of environmental organizations, etc.	0	0	0	8,351	8,927	4,320
	Other	Greening at plants, environmental preservation grants, etc.	2	3	2	14	50	15
Environmental impact reduction at customers' sites	Environmental R&D	Cost of researching and developing technologies for environmental impact reduction, environmentally sustainable products, etc.	324	127	128	93	328	156
Environmental impact reduction by recycling	Recycling of used gas appliances	Cost of collecting and recycling sold gas appliances, their packaging, etc.	0	0	0	32	47	37
		Costs of voluntary greening, environmental advertising, the disclosure of environmental information, etc.	1	1	22	129	7	115
		Total	502	400	208	9,424	10,018	5,291

(2) Internal economic benefits

		Economic benefits (million yen)					
	FY2021.3	FY2021.3 FY2022.3 FY2023.3					
Saving from reducing and recycling excavated soil	2,812	1,847	1,836				
Sales of valuable resources (LNG cold heat)	180	169	195				
Saving from conserving energy, resources, etc.	323	128	-940				
Total	3,314	2,143	1,091				

Social

(3) Environmental conservation results

	Im	pact per output	t		Total amount				
	Unit	FY2022.3	FY2023.3	Unit	FY2022.3	FY2023.3	Unit	FY2022.3	FY2023.3
NOx emissions from LNG terminals in the city gas business	mg/m ³	1.53	2.35	t	10.81	16.01	t	38.20	94.18
COD at all LNG terminals	mg/m ³	0.39	0.40	t	2.77	2.72	t	8.63	9.55
CO_2 emissions from LNG terminals	g-CO ₂ /m ³	15.77	16.25	1,000 t-CO ₂	111.90	116.30	1,000 t-CO ₂	0.00	0.00
CO_2 emissions from other sites	g-CO ₂ /m ³	4.35	4.35	1,000 t-CO ₂	30.87	31.15	1,000 t-CO ₂	34.13	34.41
Excavated soil for final disposal	t/km	3.30	0.00	1,000 t	1.38	0.65	1,000 t	20.20	22.20
General waste for disposal	g/m³	0.00	0.00	t	10.67	11.15	t	1,053.73	1,062.40
Industrial waste for disposal (including used gas appliances)	g/m³	0.03	0.03	t	179.06	223.64	t	3,359.96	1,238.76

(4) Social benefits of environmental conservation efforts (monetary value)

	FY2021.3 monetary value (million yen)	FY2022.3 monetary value (million yen)	FY2023.3 monetary value (million yen)
NOx emissions from LNG terminals in the city gas business	17	14	34
COD at all LNG terminals	14	13	14
CO ₂ emissions from LNG terminals	17	0	0
CO ₂ emissions from other sites	117	120	121
Excavated soil for final disposal	994	447	491
General waste for disposal	3	3	3
Industrial waste for disposal (including used gas appliances)	141	103	38
Total	1,303	700	702

Environmental Targets

Principle and Outline

Contributing to regional and global environmental conservation is a pivotal mission of the Daigas Group, which is mainly engaged in the energy business. In line with its Charter of Business Conduct, Code of Business Conduct, and Environmental Policy, the Daigas Group promotes environmental conservation activities.

Having set the medium-term environmental targets for the reduction of GHG emissions from its business activities, resource recycling, and the like, we have devoted active efforts to helping increase the use of natural gas, developing and facilitating more widespread use of highly efficient equipment, including fuel cells, offering customers proposals for the use of energy-saving products and services, and introducing renewable energy.

In line with the worldwide trend toward action against climate change, we are striving to reduce GHG emissions from its business activities, including CO₂ and methane (CH₄), to help realize a low-carbon or decarbonized society. Specifically, we devote positive efforts to reduce CO₂ emissions from liquefied natural gas (LNG) transportation, city gas production, and power generation. We also implement various energy-saving measures at offices.

In addition, as the trend toward decarbonization further accelerates, and as global economic stagnation and increased volatility in the energy market become apparent, it is becoming more important from the perspective of "S + 3Es"* – the basic policy of the nation's energy policy—to make energy carbon-neutral without compromising stability and security of energy supply.

In line with the "Carbon Neutral Vision" announced in January 2021 and "Medium-Term Management Plan 2023" in March of the same year, we are further accelerating our efforts toward low-carbon/decarbon/decarbonized business operations. In March 2023, we announced "Energy Transition 2030 (ET2030)," which provided an overall picture of the path toward low-carbon/carbon-neutral energy solutions.

We will accelerate our efforts to combat climate change toward our medium- to long-term targets.

The results for each target established based on the Daigas Group Environmental Policy and "Medium-Term Management Plan 2023" are presented below.

* S + 3Es: safety, energy security, economic efficiency, and environment

Environmental targets (FY2024.3 targets) and results Osaka Gas underwent a third-party verification by Bureau Veritas Japan Co., Ltd. (Verified items are indicated with an asterisk [*].)

Field			Indicators	Targets	Target fiscal year	FY2023.3 results
				Net zero emissions	2051.3	25.98 million tons
		CO ₂ emissions of Da	aigas Group*	27.02 million tons ^{*1} (5 million tons less than FY18.3)	2031.3	25.05 million tons
	CO ₂ emissions reductions	Percentage of renev	vables in our power generation portfolio in Japan	Nearly 50%	2031.3	13.0%
	from our own business	Contribution to deve	eloping renewables capacity on a global basis	5 GW	2031.3	2.11 GW
Climate	activities	Contribution to deve	soping renewables capacity on a global basis	2.5 GW	2024.3	2.11 GW
change	CO ₂ emissions reductions at customer sites and through the value chain	 efficient and high Operating LNG ca sustainable vehicle 	mental value by disseminating high-quality solutions	e energy, etc. sion and other environmentally	Every year until 2031.3	Please see 💭 P.43-44 for major initiatives.
	Contribution to CO ₂ emissions reductions across society	Avoided emissions (and overseas	Including reductions contributed at customer sites	10 million tons (Baseline: FY2017.3)	2031.3	3.86 million tons
		Osaka Gas (including	Industrial and general waste (final disposal rate)*	2% or below		1.0%
		network company	Soil excavated during piping works (final disposal rate)*	1% or below		0.1%
Resource	3R (reduce, reuse, and recycle) efforts in the Group's	and the core energy	Soil excavated during piping works (final disposal rate)*	100%		100%
recycling	own business activities	business companies)	Industrial and general waste (final disposal rate)*	98% or above	Every year until 2031.3	98.7%
		Affiliates	Gas meters (reuse rate)*	4% or below		3.6%
		Value chain	Value chain Promoting 3R efforts concerning used equipment collected from customers or business activities			Please see \square P.48-50 for major initiatives.
Biodiversit	Biodiversity		Paying due attention to biodiversity in business activities in line with the Daigas Group Biodiversity Promotion Policy			Please see C P.51-54 for major initiatives.
Developme	ent of technology		ng the development of technologies that will contribute to realizing a low-carbon or decarbonized ind provide a strong business foundation			Please see 🕮 P.55-57 for major initiatives.
Green proc	curement and purchase	Promoting green pu	rchase, the green partner system, etc. in cooperatio	n with business partners	Every year until 2031.3	Please see P.89 for major initiatives.

*1 Emissions in domestic supply chain (Scopes 1, 2 and 3) (Targets for FY2031.3 newly set in "ET2030")

Social

039

Actions for Climate Change

Principle and Outline

In response to the growing social need for measures against global warming, the Daigas Group aims to become carbon neutral by 2050 by decarbonizing the raw materials of city gas through methanation* using hydrogen and CO₂ produced powered by renewable energy and by making power sources carbon neutral through the introduction of renewable energy, in addition to the conventional efforts to expand the use of natural gas.

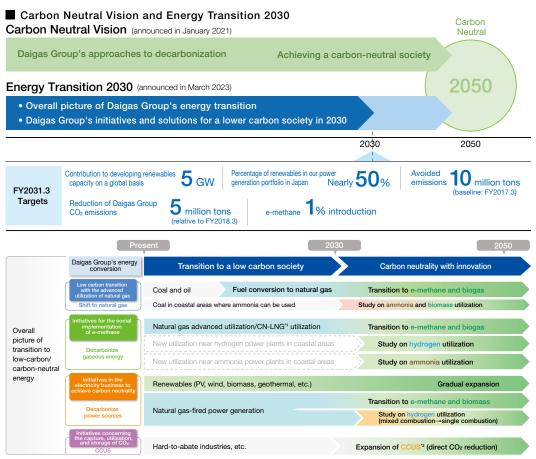
*A technology for synthesizing methane, which is the main component of city gas, from hydrogen and $\rm CO_2$

Carbon Neutral Vision

In response to the further increase in social demands for global warming countermeasures, the Daigas Group aims to become carbon neutral by 2050. We plan to reach the goal through decarbonization of our gas and electricity by introducing methanation* to generate gas with renewable energy and hydrogen and by increasing the share of renewables in its power generation portfolio, in addition to continuing efforts to expand the use of natural gas to date.

Energy Transition 2030 (ET2030)

Under Energy Transition 2030 (ET2030), the Daigas Group outlines the overall picture of its transition to low-carbon and carbon-neutral energy. In order to achieve carbon neutrality, a steady transition to low-carbon energy is crucial, as a great deal of time and social cost will be required for technological innovation and the building of new supply chains. It is also important to choose optimal energies and supply methods to suit the customer's energy use characteristics, such as the balance of electricity and heat use and their location. Focusing on the transition to low-carbon energy by 2030 through a shift from coal and oil to natural gas, and the seamless transition to carbon-neutral energy with the introduction of "e-methane" and biogas in the future, we will continue to pursue the decarbonization of power sources in ways that meet customer needs. This will include the use of hydrogen and ammonia, the decarbonisation of power sources, such as renewable energy generation and zero-emission thermal power plants.

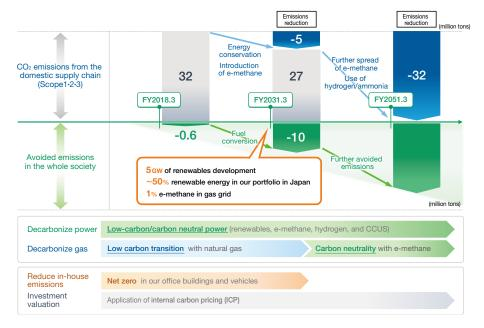


*1 CN-LNG: Carbon Neutral LNG, which is considered to produce no CO₂ on a global basis when greenhouse gases emitted in the supply chain from natural gas production to combustion are offset by CO₂ absorbed and reduced in a separate process from the value chain.

*2 CCUS: Carbon dioxide Capture, Utilization and Storage

040

In Energy Transition 2030, we have declared targets for 2030 and 2050 regarding CO_2 emissions in our domestic supply chain and avoided emissions in the whole society, and presented a CO_2 emissions reduction roadmap. Through such measures as the 1% introduction of e-methane into existing infrastructure, we will aim to reduce the CO_2 emissions of the Daigas Group's supply chain in Japan by 5 million tons, and 10 million tons of avoided emissions in society as a whole in FY2031.3 through the Group's activities. After the introduction of "e-methane" in FY2031.3, we will pursue decarbonization through its wider use.



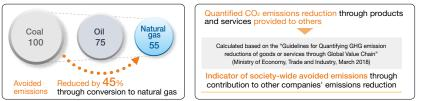
Approach to Avoided Emissions in Society

The following sums up our approach to avoided emissions in society. For example, we can reduce approximately 45% of CO_2 emissions with the switch from coal to natural gas. However, if we have supplied the natural gas, our gas sales volumes increase, which means an increase in Scope 3 CO_2 emissions according to the GHG Protocol^{*1} that is commonly used by companies to calculate their CO_2 emissions. For this reason, in the transition phase until 2030, our CO_2 emissions will increase by promoting fuel conversion from oil and coal to natural gas. On the other hand, by switching to natural gas, CO_2 emissions per the same calorific value will be reduced, which means that we can contribute to CO_2 emissions reduction in the whole society. However, under the current GHG Protocol, there is no way of evaluating the CO_2 reduction effect on society as a whole through contributions to other parties.

Governance

To steadily promote the transition to low-carbon/decarbonization together with our many customers, we believe that it is important to understand our progress with an indicator that shows the effect of CO_2 emissions reduction in the whole society (avoided emissions) and to obtain the understanding of our stakeholders.

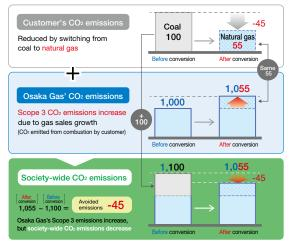
CO₂ emissions per same calorific value^{*2} What is "avoided emissions"?



*1 International standard for calculating and reporting GHG emissions

*2 Prepared based on the "Ordinance Concerning Calculation of GHG Emissions from Business Activities of Specified Emitters" issued by METI and the Ministry of the Environment

Avoided emissions calculation example



ESG Data

Daigas Group's Avoided Emissions

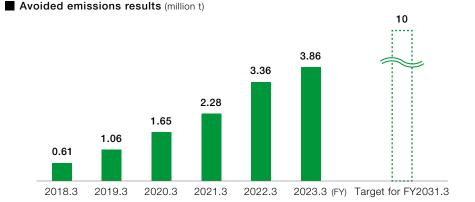
The Daigas Group is working to introduce various low-carbon or decarbonized systems both domestically and internationally at our customers' sites and in our own business activities. The avoided CO_2 emission is calculated for such systems that contribute to the reduction of CO_2 emissions in society as a whole.

The Osaka Gas Group contributed to a 3.86-million-ton CO_2 emissions reduction, as revealed by the results of calculations of the effect of reducing CO_2 emissions in FY2023.3 (FY2023.3 results) achieved by using the systems listed below that the Daigas Group has introduced since FY2018.3 at customer sites and in its own business activities.

The results were calculated using the stock-based approach, based on the "Guidelines for Quantifying GHG Emission Reductions of Goods or Services through Global Value Chain" (published by the Ministry of Economy, Trade and Industry in March 2018), assuming the calculation method and baseline concept shown in the table below.

The calculation results were validated by a third-party review by Bureau Veritas Japan Co., Ltd.

Calculation method



Governance

Area of reduction	Low-carbon/ carbon-neutral system	Reduction effect calculation method	Baseline concept	Area of reduction	Low-carbon/ carbon-neutral system	Reduction effect calculation method	Baseline concept
	Renewable energy sources				High-efficiency distributed system	Household fuel cell system: Number of installed units × Reduction per unit	Substitution for conventional water
	Wind farm Solar power plant	Amount of electricity generated or procured × Average electricity	Substitution for thermal power generation		Household fuel cell system	Cogeneration system: Installed capacity × Reduction per unit capacity	heaters (boilers) and purchased electricity
Reduction of CO ₂ emissions	Biomass power plant etc.	emission factor of thermal power*	generation	Reduction of CO ₂ emissions	Expanded and advanced use of natural gas	Fuel conversion: Amount developed × Difference in CO ₂ emission factor	Emissions comparison with other fuels
from business activities	High-efficiency thermal power generation	Amount of electricity generated × Difference in CO ₂	Comparison with emission factor of	at customer sites	Fuel conversion High-efficiency water heater	Gas-powered air conditioning: Capacity sold × Reduction per unit capacity	Substitution for conventional air conditioners
	High-efficiency thermal power plant	emission factor between high-efficiency and existing thermal power	existing thermal power generation		Gas-powered air conditioning	High-efficiency water heater: Number of installed units × Reduction per unit	Substitution for conventional water heaters
	Cryogenic power generation facilities using cold heat generated in the manufacturing process of city gas	Amount of electricity generated × Average electricity emission factor of thermal power	Substitution for thermal power generation		Proposals for energy saving (Solar power generation systems/ Conversion to LED lighting)	Amount of electricity generated or saved × Average electricity emission factor of thermal power*	Substitution for thermal power generation

*Calculated using the average electricity emission factor of thermal power given in the Plan for Global Warming Countermeasures (approved by the Cabinet on October 22, 2021): 0.65 kg-CO₂/kWh (FY2014.3)

042

Efforts to achieve net zero emissions regarding the Group's CO₂ emissions (environmental impact throughout the Daigas Group value chain)

The Daigas Group calculated the amount of greenhouse gas (GHG) emissions from companies that constitute the Daigas Group's value chain network, based on the GHG Protocol, an international emission accounting standard. The methodology of the calculation and its results have been certified by an independent organization to verify their reliability and accuracy.

Combined GHG emissions by the Daigas Group and value chain companies, measured by CO_2 , totaled about 25.98 million tons in FY2023.3. The sum breaks down into about 4.73 million tons, or about 18%, for GHG emitted through business activities by the Daigas Group (Scope 1 and Scope 2), and about 21.25 million tons, or about 82%, emitted by others in our value chain (Scope 3). GHG emissions from city gas and LNG combustion on the customer side amounted to 16.54 million tons in the reporting year in terms of CO_2 , accounting for about 64% of the total. GHG emissions through electricity generation, as measured in terms of CO_2 in the year, amounted to 3.89 million tons, accounting for about 15% of the total emissions, which represented the majority of GHG emissions from the Group's own business activities. As a way of reducing GHG emissions from power generation, the Group will continue to actively introduce highly advanced energy-efficient power generation facilities and use renewable energy sources.

GHG emissions from material and fuel procurement totaled 4.61 million tons, as measured in terms of CO_2 in the year, accounting for about 18% of the total emissions. The procurement of energy sources, especially LNG, accounted for over 70% of that amount. Under these circumstances, we will continue our efforts to improve fuel efficiency regarding the operation of LNG tankers in collaboration with resource suppliers.

Reduction of CO₂ emissions from the Group's own business activities— Facilitating the development of renewable energy sources

The Daigas Group aims to raise by FY2031.3 the percentage of renewables in its power portfolio in Japan to about 50% and renewables development contribution on a global basis to 5 GW. To achieve these targets, it is engaged in renewable energy businesses such as wind, solar, and biomass.

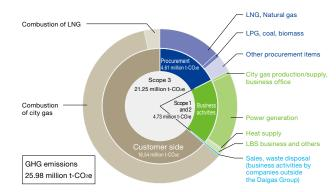
In FY2023.3, the percentage of renewables in our power portfolio was 13.0%, and renewable power development contribution was approximately 2.11 GW.

Domestically, we participated in a biomass power generation project in Gobo City, Wakayama Prefecture, and a solar power generation project in three locations in Japan, including Oita City, Oita Prefecture. In January 2023, the Noheji Mutsu Bay Wind Farm in Noheji-cho, Kamikita District, Aomori Prefecture, began commercial operation.

Overseas, Osaka Gas has concluded an agreement with Oriden LLC in the United States regarding the joint development of a solar power plant in the United States and with Summit Ridge Energy, LLC, an operator of distributed solar power generation business in Maine, U.S., to jointly implement the same business in Illinois, U.S.

GHG emissions from the value chain (FY2023.3 results)

Please see P.34 for detailed data.



Companies subject to the calculation of GHG emissions:

63 companies in total, including Osaka Gas Co., Ltd. and 62 companies among 154 consolidated subsidiaries are subject to calculation of GHG emissions. Those housed in office buildings as tenants and whose environmental data are difficult to grasp and whose environmental effects are minimal are not subject to such calculation. Also excluded from the calculation are overseas companies, except two companies.

Contribution to developing renewables capacity on a global basis^{*1} (FY2023.3)



Contribution to developing renewables capacity on a global basis: Targets and results



043

ESG Data

CO₂ Reduction Initiatives at Customers and in the Value Chain

The Daigas Group believes that it is important to reduce not only GHG emissions from its own business activities but also CO_2 emissions at customers' sites. We are seeking to assist customers in reducing their CO_2 emissions by popularizing the use of natural gas and developing and proposing highly energy-efficient equipment. We are also cooperating with our business partners and affiliated companies to reduce CO_2 emissions from logistics.

Efforts to reduce CO₂ emissions in LNG transportation

In 2022, Osaka Gas began chartering the lowfuel-consumption LNG carrier Grace Freesia to achieve even greater energy savings when transporting LNG, an essential material for city gas. The new type of LNG carrier is equipped with a dual-fuel low-speed diesel engine and a reliquefaction device that effectively utilizes surplus boil-off gas to further reduce fuel consumption, CO₂ emissions, and transport costs.



Low fuel consumption LNG carrier chartered

Reducing CO₂ emissions in logistics

In Japan, the number of trucks accounts for less than 20% of the overall number of automotive vehicles, yet CO_2 emissions in the logistics sector are as high as about 35%. Large trucks generate particularly high emissions, so the introduction of natural gas-powered large trucks can have a significant effect on reducing CO_2 emissions. According to a road verification report by the Organization for the Promotion of Low Emission Vehicles (LEVO), large natural gas trucks have 12.9% lower CO_2 emissions than large diesel trucks. Osaka Gas is working to expand the use of large natural-gas trucks for long-distance transport between cities, and small and medium-sized natural-gas trucks for transport within municipalities.

We have also transported LNG using LNG tanker trucks fueled by compressed natural gas (CNG). These LNG tanker trucks can help reduce CO_2 emissions by about 7%, compared with diesel-fueled tanker trucks.

Japan's first commercial LNG station was opened in Osaka City in June 2018, allowing the start of transport using large LNG trucks. LNG features high-efficiency fuel storage, which lets trucks run for over 1,000 kilometers without refueling for further reductions in CO₂ emissions.



LNG tanker truck fueled by CNG

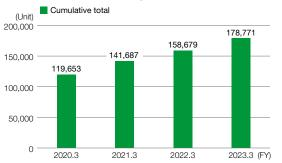
Approaches at customer sites

To help realize a low-carbon society, Osaka Gas is striving to sell and disseminate two types of fuel-cell systems that generates electricity through chemical reactions between the hydrogen extracted from city gas and oxygen in the air. Those are polymer electrolyte fuel cells (PEFC) and solid oxide fuel cells (SOFC) sold as "Ene-Farm" and "Ene-Farm type S," respectively as co-generation systems for household use that help conserve energy and reduce CO₂ emissions. These are high-efficiency energy systems that make effective use of the heat generated alongside electricity to supply hot water.

In FY2020, Osaka Gas developed a new product of ENE-FARM Type S^{*1} in collaboration with Aisin Seiki Co., Ltd., Kyocera Corporation, Noritz Corporation, Purpose Co., Ltd., and Rinnai Corporation. The new product was launched in April 2020. This product attains the highest power generation efficiency in the world^{*2} of 55%.^{*3} Installation has been improved by significantly downsizing the main unit. A convenient switch, which has been added to the remote controller, works with a special smartphone app, enhancing the product's IoT function.

The cumulative sales total of the fuel cell systems, Ene-Farm and Ene-Farm type S, reached 180,000 units^{*4} on May 11, 2023. These units have helped reduce CO_2 emissions by about 330,000 t- CO_2^{*5} annually, which is equivalent to the planting of about 23.95 million sugi cedar trees.^{*6}

Cumulative sales total of the fuel cell systems



- *1 ENE-FARM Type S is an environmentally friendly energy system that generates power through a chemical reaction between hydrogen, which is extracted from clean natural gas, and oxygen in the air. The generated power can be used at home, and hot water generated in the power generation process can also be used effectively. In development, we utilized some of the results obtained from the project commissioned by the New Energy and Industrial Technology Development Organization (NEDO).
- *2 The highest power generation efficiency in the world in terms of fuel cells for household use whose rated output is 1 kW or less (based on a survey conducted by Osaka Gas as of the end of January 2020).
- *3 Power generation efficiency when rated power generation is continued for at least three hours (e.g. under the surplus electricity purchase system). In the cases other than the above, the rated power generation efficiency is 54% (overall efficiency: 87%). The power generation efficiency for LP gas is 53% (overall efficiency: 85%). The values were calculated based on the Lower Heating Value (LHV).
- *4 Based on orders received by Osaka Gas
- *5 Our estimated value when a "gas water heater and heating unit," which is the conventional system, is replaced by "ENE-FARM" or "ENE-FARM Type S" (in the case of a family of four who lives in a single-family detached home)

[Conventional system] A gas water heater/heating unit, gas hot water floor heating system (living/dining room), gas hot water bathroom heater/dryer equipped with a mist sauna function, gas stove, electric air conditioner [ENE-FARM/ENE-FARM/ENE-FARM/ENE-FARM/ENE-FARM/ENE-FARM Type S] ENE-FARM/ENE-FARM Type S, gas hot water floor heating system (living/dining room), gas hot water bathroom heater/dryer equipped with a mist sauna function, gas stove, electric air conditioner conditioner

[CO₂ emissions coefficient] Gas: 2.29 kg-CO₂/m³ (our data), electricity: 0.65 kg-CO₂/kWh (source: mean coefficient of thermal power sources of FY2014.3 in the Plan for Global Warming Countermeasures [approved by the Cabinet in October 2021])

*6 Unit CO₂ absorption of one sugi cedar tree = 13.9 kg-CO₂/year (on the supposition of a 50-year-old sugi cedar tree with a diameter of 26 cm and a height of 22 m; source: 1997 White Paper on Forestry)

044

In March 2019, Osaka Gas established Green Power Fuel Corporation (hereinafter, "GPF"), a joint venture company that procures and sells domestically grown woody biomass for biomass power plants, in cooperation with Seishin Shinrin Shigen Co., Ltd. and Nippon Paper Lumber Co., Ltd. The Daigas Group already operates or plans to operate seven biomass plants in Japan, including participating in operating the Matsusaka Woody Biomass Power Plant, which is fueled 100% by locally available biomass. In cooperation with Seishin Shinrin Shigen, which has abundant knowledge about forestry, and Nippon Paper Lumber, which has a long track record in dealing in domestically grown woody biomass, GPF procures and transports unused wood from woodlands in Japan as power generation fuel to ensure stable, long-term biomass supply for several biomass power plants owned or under development by the Daigas Group.

On December 17, 2021, Green Power Fuel Corporation signed a cooperation agreement with Shiso City, Hyogo Prefecture, on the utilization of fast growing trees^{*1} for fuel applications, aiming for local production and consumption of biomass fuels and sustainable growth of domestic forestry. GPF decided to start a demonstration project that aims to build a stable supply system of biomass fuels using fast growing trees, in cooperation with Shiso City, which has abundant forest resources (land suitable for project operationalization). The company focuses on fast growing trees, which are expected to have shorter growth and logging cycles than those of general tree species, from the viewpoint of further increasing its biomass fuels through trial planting in the forests and on abandoned cultivated land owned by Shiso City. Through this demonstration project, GPF will work to build a sustainable business model for domestic forestry by utilizing fast growing trees as fuels. In addition, by utilizing the output of this project, the company will try to realize the independent operation*² of biomass power plants after the purchase period under the FIT scheme expires.

- *1 A general term for trees that grow faster than the commonly planted tree species. Some representative species include Chinaberry and Chinese Fir.
- *2 Under the feed-in tariff (FIT) scheme, renewable electricity is purchased at fixed prices for 20 years at maximum. After this period, the generated electricity must be sold at market prices. For this reason, GPF aims to substantially reduce mainly transportation costs by using domestically produced fuels, thereby realizing sustainable fuel costs.

Participated in the "Keidanren Carbon Neutrality Action Plan" (formerly titled "Commitment to a Low Carbon Society")

Recognizing that global warming is a global long-term issue to be solved, the Japan Business Federation (Keidanren) formulated a plan titled "Keidanren's Commitment to a Low Carbon Society" in 2013 (revised in 2017), presenting a vision common to the Japanese industries of leveraging their technological prowess to play a central role in achieving the target of reducing global GHG emissions by half by 2050. This plan envisions that each member industry should work to reduce CO_2 emissions from business activities and people's lives in Japan by introducing the best available technologies (BAT) to the maximum and that aspiring initiatives to stop global warming should be actively encouraged abroad. The plan also sets targets for strategically developing innovative technologies that will help achieve a breakthrough for the reduction of CO_2 emissions by half by 2050.

Among the industrial organizations participating in this plan, the Japan Gas Association and the Electric Power Council for a Low Carbon Society have established their own action plans to achieve a low-carbon society in the city gas industry and the electricity industry, respectively. Osaka Gas, a member of both organizations, participates in those plans for both industries and promotes initiatives to address global warming (climate change).

Governance

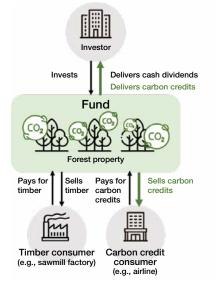
In June 2021, this plan was renewed as the "Keidanren Carbon Neutrality Action Plan." From now on, we will formulate a plan to achieve carbon neutrality by 2050 and promote initiatives to serve that purpose.

Joint investment in a forestry fund formed by the Sumitomo Forestry Group —A Fund in the order of USD 415 million to contribute to the realization of a decarbonized society—

In July 2023, Osaka Gas, together with nine Japanese companies, announced a joint investment in a forestry fund formed by the Sumitomo Forestry Group.

The size of this fund is approximately USD 415 million, and the investment period is planned for 15 years. By 2027, the pooled capital will have been invested in the acquisition and management of 130 thousand hectares (more than 320 thousand acres) of forest, primarily in North America. Through this fund, we will increase the CO₂ absorption capacity of forests, generating approximately one million tons of additional CO₂ absorption capacity each year, and contribute to the realization of a decarbonized society by creating high-quality carbon credits and rewards. The value of forests as natural capital will also be enhanced, such as by maintaining biodiversity and conserving water resources. The fund will deliver global climate benefits by supporting responsible forest management at an area and financial scale beyond that which individual companies could achieve on their own.

Structure of forestry fund



Social

045

Disclosure based on the TCFD Recommendations: Recognition of and Action on Risks and Opportunities

Principle and Outline

Tackling climate change is seen as one of the Sustainable Development Goals (SDGs) adopted by the United Nations. Since the Paris Agreement came into force in November 2016, initiatives to tackle climate change are being undertaken around the world. In Japan, the country declared carbon neutral by 2050 in October 2020, making it even more important to address climate change.

For the Daigas Group, which is engaged primarily in the energy business, climate change represents an important management challenge, and initiatives to reduce CO₂ emissions are a crucial mission. In January 2021, the Daigas Group established and announced the "Daigas Group Carbon Neutral Vision," indicating its vision of how it strives to become carbon neutral by 2050. In March of the same year, the Company announced its "Medium-Term Management Plan 2023."

In March 2023, we released "Energy Transition 2030," which outlines the overall roadmap for the transition to low-carbon energy and decarbonization, as well as our Group's specific initiatives of our group and the solutions we can offer our customers toward 2030.

The recommendations of the Task Force on Climate-Related Financial Disclosures (TCFD) announced in June 2017 (the "TCFD recommendations") encourage companies to disclose climate change-related financial information to promote appropriate investment decisions by investors. Osaka Gas supports the TCFD recommendations, and utilizes them as indicators to validate its climate change response. We also participate in the TCFD Consortium,* where discussions take place on efforts toward information disclosure on responses to climate change based on the TCFD recommendations.

* TCFD Consortium

The TCFD Consortium was established on May 27, 2019, whose members from the Japanese private sector discuss how companies can effectively disclose information on tackling climate change and how financial institutions can use the disclosed information to make appropriate investment decisions. From the Japanese government, the Ministry of Economy, Trade and Industry, the Financial Services Agency, and the Ministry of the Environment participate as observers in the consortium.

Climate Change Governance

The Daigas Group regards tackling climate change as a key management issue. Just as with other important business activities across the Group, the Board of Directors is responsible for making decisions on and supervising activities aimed at tackling climate change and other environmental issues. At the ESG Council (Management Meeting), which is held three times a year, executives discuss activity plans and activity reports related to ESG issues, including climate change issues, and submit reports to the President.

The Group also has the ESG Committee, chaired by the Executive in Charge of ESG Promotion (Representative Director and Vice President), who supervises the Group's sustainability activities, and consisting of the heads of related organizations. The ESG Committee meets four times a year for the cross-organizational deliberation, coordination, and supervision of climate-change-related issues, including the planning and promotion of related business activities, progress in achieving relevant targets, and risk management. The committee submits to the Board of Directors deliberation proposals and reports on important agenda items, such as the status of achievement of sustainability-related ESG management targets and business projects expected to sustain a major financial impact due to climate change.

Directors other than Outside Directors are paid performance-linked remuneration, and one of the performance indicators is the ESG indicators achievement coefficient. For ESG indicators, CO₂ emissions aimed at carbon neutrality and other climate change-related indicators are employed.

Strategy

Scenario analysis

The Daigas Group has been working on climate change scenario analysis that is intended to be utilized as reference material in the evaluation and preparation of countermeasures, and to understand the impact of climate change on the Group's business on a mediumand long-term basis. For the analysis, we used the scenarios* published by IEA.

We assessed our energy businesses (gas, electricity and related businesses in Japan and overseas) which are expected to experience the greatest impact from climate change among the Group's businesses, assuming a multi-track scenario (1.5°C Scenario (NZE2050), 2.6°C Scenario (STEPS)*) that takes into account the progress of energy conservation and changes in the composition of power sources, etc.

We steadily implement initiatives to increase the resilience of the Group's businesses, while applying the suggestions gained from scenario analysis to our evaluation of medium- and long-term business strategies. Moreover, as the global response to climate change continues to progress, the scenario's preconditions may also change in the future. We will continue to deepen our scenario analysis, renewing our assumptions in line with the latest conditions as necessary, taking into account scenarios established by external authorities.

Source: IEA "World Energy Outlook 2021"

Governance System for Climate Change



Board of Directors

10 Directors (6 Internal Directors and 4 Outside Directors)

ESG Council (Management Meeting)

1 Executive President, 3 Executive Vice Presidents and 7 Senior Executive Officers

* In principle, it is held three times per year as "ESG Council."

ESG Committee

Executive Vice President (Head of ESG Promotion) and heads of related business units, etc.

(As of June 23, 2023)

Recognition of risks and opportunities

Using a multi-track scenario analysis, the Daigas Group identified anticipated risks and opportunities, based on the environment surrounding its domestic and overseas energy businesses, evaluated them, and examined countermeasures in the short- to medium-term toward 2030 and the long-term toward 2050.

The Group is engaged in gas and electricity businesses, primarily in the Kansai region, which use natural gas as their main raw material and fuel. The external environment is undergoing various changes due to climate change. We have classified the major factors associated with these changes into "transition risks" and "physical risks," and identified the major risks and opportunities. Significant risks for the Group related to climate change include the possibility that rising sea levels and natural disasters such as typhoons and torrential rains due to localized abnormal weather events, etc. may cause damage to our manufacturing equipment. In addition, it is possible that our businesses may be affected by significant increases in the carbon tax rate in Japan, or an increased desire among our customers to switch to non-fossil fuels. However, promotion of the development and spread of renewable energy and decarbonization technologies also represents a significant opportunity for the Group.

The Group will respond appropriately to identified risks and opportunities by promoting diverse businesses through portfolio management.

Evaluation of Risks and Opportunities		is and Opportunities Impact on Business			Strategies/Countermeasures for Risks an			iks and Opportunities			
			Scenario	Impact	Short- and Medium-Term	Long-Term			ſ	Short- and Medium-Term	Long-Term
	Physical	Physical risks	2.6°C	Damage to facilities arising from meteorological disasters	Increase in capital investment costs and insurance premiums	Increase in facilities countermeasure costs	-		Physical	 Implement disaster counterme 	easures for facilities
		Market	2.6°C	Switch to natural gas	Increase in prices due to greater competition in LNG procurement	Further price hikes and impediments to procurement, due to increasing competition in LNG procurement	-			 Diversify procurement sources Develop and expand sales of renewat Engage in dialogue with investors 	e energy power sources in Japan and abroad
Risks	Transition	Market	1.5°C	Switch to non-fossil fuel energy	Fall in sales of gas and thermal power	Fall in sales of gas and thermal power		Risks	Transition	Please see the following material f	
	Transition	Reputation	1.5°C	Focus of investment criteria on low-carbon or decarbonized businesses	Diminished capital procurement power in gas-related businesses	Declining investment in fossil fuels businesses	-			- Investigate develop and verify	Carbon Neutral Vision Full-scale introduction and
		Policy and framework	1.5°C 2.6°C	Introduction of a carbon tax	Carbon tax burden on gas and thermal power businesses	Increasing burden with rising carbon tax rates				 Investigate, develop, and verify CCUS/"e-methane" technologies 	establishment of supply chains of CCUS/"e-methane," hydrogen, etc.
	Physical	Physical opportunity	2.6°C	Increase in awareness and support measures for weather disaster countermeasures	Increase in sales of products/ services with disaster response function	Expansion of decentralized energy systems			Physical	 Development and sale of equipn 	nent with disaster response functions
tz		A Market	2.6°C	Switch to natural gas	Switch to LNG in Japan; Expansion of LNG business oversea	Switch to LNG and expansion of sales of high-efficiency equipment abroad	- ' -	ity		 Develop and market high efficiency, com Expand fuel switching, sales of high effici 	
Opportunity	Transition	K Technology	1.5°C	Development of renewable energy and CCUS technologies	Expansion of development of renewable energy sources	Introduction of "e-methane," expansion of renewable energy sources, utilization of thermal power generation with CCS		Opportun	Transition	 Verify and participate in the decentralized Please see the following material f 	
õ		Policy and framework	1.5℃ 2.6℃	Implementation of a national policy for the mass introduction of renewable energy sources	Expansion of sales of electricity from renewable energy sources	Expansion of sales of electricity from renewable energy sources	-				Carbon Neutral Vision
		Technology		Development of Al/IoT	Participation in decentralized power sources aggregation business	Expansion of decentralized power sources aggregation business	-			 Further develop energy-saving technologies 	 Full-scale introduction and establishment of supply chains of CCUS/"e-methane," hydrogen, etc.

Financial Impact of Climate Change Risks and Opportunities

The Daigas Group's Medium-Term Management Plan has identified "achieving a low carbon/carbon neutral society" as a priority issue, and expects to spend 150 billion yen on decarbonization related investments in the period from 2021 to 2023 as it works toward achieving the goal of carbon neutrality in 2050.

The Daigas Group is actively contributing to the spread of renewable energy, and estimates that the impact on sales of its renewable energy business expansion will be in the order of 100 billion yen in fiscal 2031.3.

It should be noted that there are uncertainties and assumptions in the above estimation of financial impact. In practice, the impact may vary significantly as a result of changes in key factors.

Initiatives to Reduce Greenhouse Gas Emissions

Introduction

Initiatives to reduce greenhouse gas emissions are a crucial mission for the Daigas Group. We focus on reducing CO₂ emissions, not only from our own business activities, but also from customers who use the energy we provide.

In the Daigas Group Energy Transition 2030 (ET2030), we have set a target of reducing CO₂ emissions in our domestic supply chain by 5 million tonnes by FY2031.3 compared to FY2018.3, and we are taking various initiatives to reduce CO₂ emissions.

Under the Daigas Group Carbon Neutral Vision, we have established the goal of contributing 10 million tons per year of CO₂ emissions reductions in FY 2031.3. This indicator will enable us to contribute to reductions throughout society, and we therefore use it as a management target linked to the Group's business initiatives.

Please see [] P.38-44 for details on the specific initiatives by the Daigas Group to reduce greenhouse gas emissions.

Management

Initiatives Ensuring Resiliency for a Decarbonized Society

Securing a stable supply of energy, a core social infrastructure, is one of the major climate change-driven challenges facing society as a whole. By continuing to provide a range of services, including multiple sources of clean energy such as gas and electricity utilizing decarbonization technologies, disaster response equipment, and the widespread and advanced use of energy, the Daigas Group will strive to contribute to society in terms of stable supply and resilience for a decarbonized society.

Please see 🛄 P.39 for an overall picture of the Daigas Group's efforts for low carbonization and decarbonization of energy.

Risk Management

Contents

When deciding on the Daigas Group's business plan and investment plan, the internal organizations responsible for the gas, electricity, and other businesses analyze the risk factors and their impact on each business, distill and identify risks, and submit these together with other business risks, etc. to Management

Meeting for deliberation. Climate change risks in the formulated plans are managed through a PDCA cycle, and are reported and followed up at the Environment Subcommittee, ESG Committee, and ESG Council (Management Meeting). The PDCA (plan-do-check-act) cycle is used to manage such actions.

Decisions on climate-related risk and sustainability, including investment decisions, are made by the Board of Directors and the Management Meeting. Matters related to climate change that were proposed or reported by March 31, 2023, included those listed to the right.

Indicators and Targets

The Daigas Group will proceed to contribute to radically reducing CO_2 emissions and realizing a decarbonized society, through initiatives such as energy conservation, the advanced use of natural gas, and the widespread use of renewable energies.

Formulation and disclosure of ET2030

change response, etc.

Resolutions for collaboration and participation in projects for a

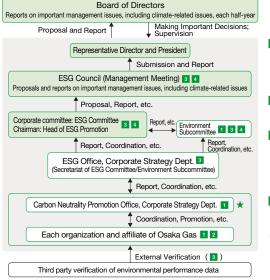
· Monitoring of the results for indicators used to manage climate

decarbonized society, based on the Carbon Neutral Vision

	Field Indicators		Targets	Target FY
		CO ₂ emissions of Daigas Group	Net-zero CO2 emissions	2051.3
		CO2 emissions of Daigas Group	27.02 million tons* (5 million tons less than FY18.3)	2031.3
Q	CO ² emissions reductions from	Percentage of renewables in our power generation portfolio in Japan	Nearly 50%	2031.3
e	our own business Contribution to developing renewables capacity on a		5 GW	2031.3
lang	activities	global basis	2.5 GW	2024.3
Climate Change	CO ₂ emissions reductions at customer sites and through the value chain	 Promote carbon reduction and decarbonization through more high efficiency, high value-added equipment with natural gas, Efficient operation of LNG tankers and expanded use of low Provide environmental value through the dissemination solutions in the fields of information, real estate, and ma 	renewable energy, etc. emission vehicles, etc. of high-quality	Each year until 2031.3
	Contribution to CO ₂ emissions reductions across society	Avoided emissions (t-CO2e) (Including reductions contributed at customer sites and overseas)	10 million tons (baseline: FY2017.3)	2031.3

*Emissions in domestic supply chain (Scopes 1, 2 and 3) (Targets for FY2031.3 newly set in the "ET2030")

Risk Management System for Climate Change





ESG Data

Governance

Social

048

Contributing to the Resource-Recycling Society

Principle and Outline

With the aim of creating a recycling-oriented society, the Daigas Group strives to minimize waste emissions through efficient use of resources throughout its business activity value chain and through resource recycling by means of promoting the 3R + Renewable efforts. The Group also strives to conserve water through appropriate use of water and wastewater management.

More Specifically, Daigas Group is thoroughly implementing the 3Rs (reduce, reuse, recycle), cutting its resource consumption and waste generation, and endeavoring to reuse and recycle used resources. We are recycling resources throughout our business activity value chain by such means as striving for zero emissions at LNG terminals, reusing gas meters, recycling gas pipe materials, reusing excavated soil from gas pipe installation, and recycling used gas equipment.

Consumption of Resources by Daigas Group

Recycling of used gas pipes

The polyethylene (PE) pipes waste material generated at work sites is mainly used as covers to protect gas pipes and as post markers to indicate the location of supply pipes. In FY2023.3, 137 tons of polyethylene (PE) pipe waste was generated and all was reused. Metal pipes, such as steel and cast-iron pipes, are sold to electric furnace manufacturers and recycling companies, who use them as raw materials for products.

Reusing of gas meters

To measure the amount of gas used by customers, Osaka Gas has installed approximately 7.4 million gas meters. Under the Japanese Measurement Law, these devices must be replaced every 10 years.*1

After 10 years in use, gas meters are repaired (taken apart, inspected, and fixed) to make them perform as well as new ones. They are then installed at customer sites. In the past, this type of repair was conducted a third time to give the gas meters a total lifespan of 40 years. After conducting evaluations including durability tests*² jointly with the gas meter manufacturers, we came to a decision that these gas meters can be used another 20 years if twice of additional repairs are conducted. Based on the result, the Company has decided to increase the maintenance of gas meters by two times since FY2010, and to use them for 60 years.

As a component material, around 2 kg^{*3} of aluminum is used in each gas meter body. Reusing gas meter reduce $80\%^{*4}$ of CO₂ emissions, that includes CO₂ emission that would have been emitted in the process of casting a new gas meter body, giving a cumulative total reduction of 85,000 tons over the next 20 years, compared with producing new meters.

- *1 Replacement of meters: Some exceptions apply. (Meters from #25 or higher need to be replaced every seven years)
- *2 Durability test: Cyclic tests, accelerated temperature tests, etc.
- *3 Calculation of aluminum use: A body of gas meter contains approximately 2 kg (average of from #2.5 to #6) of aluminum.
- *4 Calculation of CO₂ emissions: Calculated with new meters also using regenerated aluminum.

Electronic issuance of a manifest certifying waste disposal via the Daigas Group's e-Cycle system

The Daigas Group operates a proprietary "e-Cycle" system that links appliance sales agents, collection and transportation companies, and disposal companies via the Internet. This system

enables prompt confirmation of "manifests," which certify that used equipment collected by sales agents has been appropriately handled by the shipping companies and the disposal companies.

Governance

The manifest is electronically issued, as the Daigas Group's e-Cycle system is connected to the Japan Industrial Waste Information Center (JWNET) through the EDI.*

* EDI

EDI stands for electronic data interchange. Electronic data are exchanged between the JWNET and Osaka Gas's e-Cycle system.

Compliance with the Home Appliance Recycling Law

The Daigas Group appropriately disposes of gas air conditioners for household use and clothes dryers, covered by the Home Appliance Recycling Law, in line with the law. In FY2023.3, about 111 tons of gas air conditioners for household use were collected, and 91% of them were recycled, higher than the minimum mandatory recycling rate of 80%. The amount of clothes dryers collected during the same year came to about 19 tons, 90% of which was recycled, far above the mandatory recycling rate of 82%.

Air Conditioners

	FY2019.3	FY2020.3	FY2021.3	FY2022.3	FY2023.3
Number of units recycled (units)	4,728	4,348	3,656	2,921	2,755
Gross weight recovered (t)	195 t	177 t	147 t	118 t	111 t
Weight recycled (t)	178 t	161 t	134 t	107 t	101 t
Recycling rate	91%	91%	90%	90%	91%

Clothes Dryers

	FY2019.3	FY2020.3	FY2021.3	FY2022.3	FY2023.3
Number of units recycled (units)	591	476	523	393	445
Gross weight recovered (t)	24 t	19 t	21 t	16 t	19 t
Weight recycled (t)	21 t	17 t	19 t	15 t	17 t
Recycling rate	88%	88%	89%	90%	90%

Contents

Compliance with the Act on Promotion of Recycling of Plastic Resources

The Daigas Group promotes resource recycling efforts through the promotion of the 3Rs (reduce, reuse, and recycle) plus renewable with the aim of creating a recycling-oriented society.

With regard to plastic resources, we are actively implementing material recycling in our business supply chain, including 100% recycling of waste polyethylene (PE) pipes, which are gas pipe materials, and recycling of resin used for gas alarms.

Environmental

Social

We will also continue our efforts to minimize the amount of landfill waste and other waste finally disposed of by effectively utilizing waste from other plastic products as thermal energy by, for example, converting it into refuse paper & plastic fuel (RPF).

Appropriate Use and Discharge of Water Resources

Water is not a primary material among the products handled by the Daigas Group. We recognize that the use of water does not pose a major business risk for our Group. However, the Group controls water discharge after using drinking water, industrialuse water, groundwater and seawater. At power plants, core facilities for its electricity business, the Group uses industrial water as a coolant in a steam turbine condenser, and vaporizes it inside the cooling tower. Drinking water, industrial-use water and groundwater are also used at LNG terminals, power plants and offices, and discharged. Seawater is mainly used for vaporization of LNG at city gas plants and for cooling in steam turbine condensers at some power plants. We discharge the seawater to the sea without consuming it or affecting its composition. In discharging water, we have conducted water quality inspections in line with relevant laws, ordinances and agreements with local municipalities, and there were no violations. The Group sees water as a limited natural resource. We will continue to use water adequately, control its discharge strictly, and promote water saving.

Osaka Gas has pleased to announce that we have been recognized for leadership in corporate transparency and performance on water security by global environmental non-profit CDP, achieving a place on the CDP A List for the second consecutive year.

Governance

Amount of	water	intoko	in	EV0002.2
Amount of	water	Intake	In	FY2023.3

General water, industrial water	10,800 thousand m ³
Underground water	3,463 thousand m ³
Seawater	534,660 thousand m ³

Amount of water discharge in FY2023.3

Sewer	581 thousand m ³
River	3,089 thousand m ³
Sea	536,070 thousand m ³

Efforts to reduce water use

The Daigas Group is working together with business partners and customers to reduce water consumption.

In its employee activities at offices, the Group strives to conserve water and addresses the challenge of reducing the amount of water it uses.

Making use of its technological capabilities cultivated in the gas business, Daigas Energy Co., Ltd., a wholly owned subsidiary of Osaka Gas, provides customers with water purification and treatment services, including cooling water chemical services, to reduce water consumption.

049

ESG Data

Chemical substance management

Legal compliance and proper management

There are very few hazardous chemicals handled by the Daigas Group during the processing and supply of natural gas. The Group will continue to manage and reduce the amount of chemicals it uses under the policies shown below.

Daigas Group Chemical Substance Management Principles

- 1. We comply with laws and environmental regulations concerning the use of chemical substances.
- 2. We use ISO 14001-compliant and other environmental management activities to step up management and decrease emissions of chemical substances.
- 3. We disclose information on chemical substance management mainly on our website.

Soil and groundwater conservation



Inspecting soil and groundwater on former coal gas production sites

In compliance with relevant laws and regulations, Osaka Gas has checked the possibility of soil pollution at former coal gas production sites by measuring the amount of specified chemical substances contained in the soil and groundwater taken from the sites and assessing their impact on the sites and surrounding areas. The results of the surveys have been disclosed and response measures have been implemented where necessary. For example, when chemical substances (mainly cyanide compounds and benzene) in excess of the maximum amount allowed under the Soil Contamination Countermeasures Law were found, the incidents were reported to administrative authorities and adequate measures, including removal and cleaning the problematic soil, were taken promptly. Before changing the form of land, we conducted surveys based on relevant laws and regulations, followed by implementing appropriate response measures, including disposing of the contaminated soil and on-site containment of the soil. We have issued press releases regarding the results of investigations and the response measures and on the Soil Contamination Countermeasures. We will continue to take necessary measures based on the Soil Contamination Countermeasures Law.

Management of asbestos

The status of asbestos use at major facilities and buildings of the Group, and in its gas equipment, is given below.

Gas manufacturing and supply facilities	Gas equipment, combustion equipment	Daigas Group's buildings
Asbestos is not used in new facilities. The asbestos used in existing facilities as installed does not disperse into the air. When these facilities are serviced or reclaimed, nonasbestos material will be used in place of asbestos.	Asbestos is not used in new gas equipment or combustion equipment. Some of the gas equipment sold in the past used asbestos in gaskets or the like, which does not disperse into the air under ordinary conditions of use.	Measures to systematically eliminate spray-on asbestos insulation in buildings have been completed. Showrooms and other open spaces visited by customers do not use spray-on asbestos.

Management of waste containing PCBs

Social

Proper management and disposal of PCBs in line with government policy

Every company in the Daigas Group manages and disposes of waste containing PCBs in accordance with Japan's Act on Special Measures for Promotion of Proper Treatment of Polychlorinated Biphenyl (PCB) (PCB Special Measures Act). All capacitors and transformers with a high density of PCBs over 10 kg were disposed of by FY2013.3. All ballasts and other equipment that contain PCBs were also disposed of by the statutory processing deadline. Low-density PCBs have been consigned to approved decontamination facilities since FY2014.3 in a systematic process of disposal.

Governance

Going forward, we will continue to store and dispose of PCBs properly, in accordance with the government's disposal schedule and policies.

Gas appliance eco-design

Conform with all laws and take the environment into consideration, such as by

restricting the use of chemical substances

July 2006 was the start of the RoHS Directive, which restricts the use of specified substances, such as lead and cadmium, in appliances. Also in July 2006, in Japan the revised Law for the Promotion of Effective Utilization of Resources went into effect, obligating companies to label products as containing the six substances of the RoHS Directive according to J-MOSS, the JIS standard for the labeling of electrical and electronic products containing chemical substances.

In line with the measures propelled in the automobiles and home appliances sectors, we are working together with gas appliance manufacturers on the development of environmentally-friendly gas appliances and its labeling. The Daigas Group currently does not manufacture or sell gas appliances containing any of the specified substances that require labeling under J-MOSS. The Group abides by Japanese regulations on chemical substances (the Law Concerning the Examination and Regulation of Manufacture, etc. of Chemical Substances, and the Law for the PRTR and Promotion of Chemical Management). We also engage in independent evaluations of chemical management according to the RoHS Directive and are working to reduce chemical substances outlined therein.

Social

051

Biodiversity

Principle and Outline Daigas Group Biodiversity Policy

Recognizing the essential nature of the many blessings of biodiversity, the Daigas Group in April 2010 established the "Daigas Group Biodiversity Promotion Policy," revised from the Daigas Group Biodiversity Promotion Policy in March 2018. In line with the Policy and through its business activities, the Group intends to offset its negative impacts on biodiversity and aims to build a nature-positive society.

Efforts live up to the Policy

The Daigas Group has long been striving to conserve biodiversity through various measures, including protecting rare native plants growing on the LNG terminal sites, reusing soil excavated during gas piping works, building multi-level gardens at the experimental residential complex NEXT 21,* and planting trees in Japan. Since we formulated the Daigas Group Biodiversity Promotion Policy in April 2010, we have made positive efforts in line with this policy and actively provided information thereon. Our efforts to conserve biodiversity, have been made under the guidance of government and research institutes, outside experts, and external consultants. We also exchange information with various research groups, including the Japan Business Initiative for Biodiversity (JBIB) to make progress in our efforts. Since 2003, Osaka Gas has been participating in the Keidanren Nature Conservation Council as a member company; we also participate in the Keidanren Initiative for Biodiversity Conservation to collaborate with stakeholders, including the government and regulatory bodies.

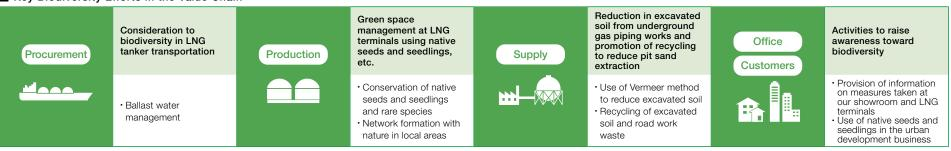
Based on its Green Purchasing Guidelines (formulated in 2000, revised in 2022), Osaka Gas works with business partners to promote green purchasing: prioritized procurement of biodiversityfriendly goods and construction works that have less impact on the environment.

In the Daigas Group, every new investment and development project, whether in Japan or abroad, follows an environmental impact assessment at the planning stage when required by law. We survey the water environment, flora and fauna on land, and ecosystems to assess environmental impacts and take necessary measures to achieve a sustainable society.

We have set environmental targets in line with our environmental management system (EMS) and the Group Medium-Term Management Plan 2023, both of which are aimed at the complete implementation of the Daigas Group Environmental Policy, a pledge by the Head of ESG Promotion. These environmental targets also include paying due consideration to biodiversity in business activities.

* Experimental Residential Complex "NEXT 21"

The "NEXT 21" was constructed in October 1993 by Osaka Gas to propose an ideal neo-futuristic urban multiple-unit housing under the concept of "Achieving both comfortable and convenient life and energy-saving/ environmental preservation." With Osaka Gas's employees and their families actually living there, NEXT21 has conducted demonstrative experiments based on the themes that are in tune with the times. Such themes include energy saving for the entire building, reducing its CO₂ emissions, greenery restoration and environmental symbiosis in urban areas, ideal forms of residence that reflect diverse lifestyles, and product development. Also, many proposals and presentations that may lead to ideal multiple-unit housing in the future have been made at a time when the liberalization of the energy market is advancing. Some of the proposals have been commercialized.



Key Biodiversity Efforts in the Value Chain

Daigas Group Sustainability Report 2023

The Daigas Group is committed to helping build a society harmonious with nature that can conserve biodiversity and enjoy the bounties of nature into the future, and will undertake efforts that promote the conservation of biodiversity and sustainable use, based on the "Daigas Biodiversity Promotion Policy".

We promoted the following initiatives in FY2023.3.

Procurement

We manage ballast of LNG tankers we use in accordance with regulations of the country where the port of call is located. In addition, our tankers are equipped with water-processing facilities that meet the conditions set under the International Convention for the Control and Management of Ships' Ballast Water and Sediments stipulated by the International Maritime Organization (enacted in September 2017).

We have reduced the impact of ballast on ecosystems by, for example, replacing ballast taken on at a Japanese port with water from the open ocean before releasing the ballast in a foreign port.

Production

At our LNG terminals (Senboku LNG Terminals I and II, Himeji LNG Terminal), green areas were managed in a way that contributes to biodiversity. In addition, native seeds and seedlings, etc. were maintained, biotopes were created, and biodiversity monitoring studies were conducted at LNG terminals.

Supply

The Daigas Group works to reduce the amount of excavated soil and waste asphalt generated as a result of gas pipe installation, which contributes to reduce impact on the ecosystem. Ways to achieve this include the Vermeer method, which requires soil excavation of only two points, and the shallow pipe installation method. In FY2023.3 these methods allowed us to reduce the amount of excavated soil generated by approx. 222 thousand tons compared to what would have been generated using conventional methods. Our soil and asphalt recycling system promotes the reuse of waste asphalt and excavated soil as either recycled asphalt, regenerated roadbed material, or improved soil. These efforts allowed us to reuse 98% of material excavated during gas pipeline construction in FY2023.3 and send to final disposal approx. one thousand tons.

* In April 2022, Osaka Gas Network Co., Ltd. took over the city gas pipeline business of Osaka Gas Co., Ltd.

Customers

We conduct community and environmental communication and environmental education in approximately 100 m² of rice paddies and 12 m² of fields created on the roof of its own facilities. In addition, our group company engaged in urban development projects is working on planting plants that take biodiversity into consideration at its facilities and the condominiums they develop, encouraging interaction with the local community and creating connections between people and the city.

Habitat conservation for biodiversity: Use of native seedlings in green space management at LNG terminals

At Osaka Gas LNG terminals, we are conducting afforestation activities that recreate the area's original ecosystems and are capable of supporting a high level of biodiversity. We are also regularly conducting biodiversity monitoring studies to verify the effectiveness of our biodiversity efforts.

At the Senboku LNG Terminal, our concept is "a network of greenery that brings us closer to

the community." We are striving to create a green belt that will be home to a diverse range of life through efforts such as planting native seedlings in a green area, the "Senboku no Mori," and planting a field of Japanese blood grass as described in "The Pillow Book," an ancient Japanese essay written in the Heian Period.

Since 2002, under the guidance of the Museum of Nature and Human Activities in Hyogo Prefecture, the Himeji LNG Terminal has been preserving rare plants native to the area of Nishi Harima, Hyogo Prefecture. We are currently growing rare plants including Gardneria multifolia "CHITOSEKAZURA"

and Red-root Lithspermu (both rated level 2 endangered on the Ministry of the Environment's endangered species list). The new biotope created in FY2014.3 reproduces satoyama woodlands, grasslands and marshes with plants indigenous to Nishi Harima, preserving such rare species as the Platycodon or Japanese Bellflower.



ESG Data

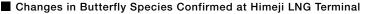
At Senboku LNG Terminal: Green belt planted with Cogon Grass

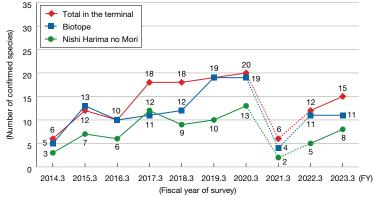


These native species are originally suited to the local Biotope at Himeji LNG Terminal

climate and are easy to grow. Therefore, they do not require any special consideration or burden in the management of green spaces in the plant to conserve rare species.

As there are indications that these efforts are resulting in an increase in the number of insect and bird species, it is hoped that these trends will also spread to neighboring green belts. In the future, we will continue to monitor these areas under the guidance and advice of experts.





Management

Osaka Gas Urban Development Co., Ltd. is a real estate company and is engaged in the development and management of office buildings and condominiums/rented apartments. In addressing "co-existence with the environment," one of its "five focuses" for urban and property development, Osaka Gas Urban Development Co., Ltd. is pursuing a planting plan that takes biodiversity into consideration.

The planting of native seedlings of "Chimakizasa," a species of bamboo grass called Sasa, were introduced to the garden of The Urbanex Kyoto Matsugasaki, which was completed in March 2014. Chimakizasa has been recognized as an endangered plant in Kyoto City as a result of excessive eating by wild deer, whose population in the city has been increasing in recent years. All of the 10 bamboo grass plants that were planted in the garden of the "Urbanex Kyoto Matsugasaki" were donated by the Chimakizasa revival committee, a local team formed to increase numbers of the plant, with members being mainly residents of Sakyo Ward, Kyoto City and researchers from Kyoto University.

At the "Urbanex Kobe Okurayama", completed in February 2016, Osaka Gas Urban Development has planted Japanese blue oaks, gooseneck loosestrife, and other local seeds/ seedlings with support from the Museum of Nature and Human Activities, Hyogo. Signs describing plant names and their characteristics were also installed to help local residents learn about the importance of biodiversity. These combined efforts, including the active use of native seedlings, earned the 2016 Good Design Award.

Since FY2019.3, Osaka Gas Urban Development Co., Ltd. has transplanted native seeds and seedlings from green spaces at Osaka Gas facilities to the planting areas of condominiums it has developed. Examples of these properties completed in FY2021.3 are Scenes Osaka Honmachi and Scenes Otemachi. In this way, we share our in-house know-how in conserving biodiversity across the Daigas Group. Osaka Gas Urban Development will continue to standardize biodiversity-friendly planting plans as specifications and work on such plans at the condominiums it develops.

Biodiversity risk assessment

Environmental

The Daigas Group, being aware of the environmental impact of its value chain, strives to minimize its impact on biodiversity and expand its contribution.

Governance

We conduct questionnaires regarding sustainability activities at our LNG suppliers to check on the status of their monitoring activities for local ecosystems and their efforts to conserve the biodiversity of local ecosystems.

In the Group, every new development project, whether in Japan or abroad, follows an environmental impact assessment at the planning stage when required by law.

For example, in the process of constructing the Senboku Natural Gas Power Plant, the core facility for the Group's electricity business, between 2002 and 2006, we conducted an environmental impact assessment. It covered the construction work (the impact of transportation of construction materials, such as air pollution, noise, and vibration) and the presence and shared use of land and workpieces (the impact of ground modification and the facility's existence on local flora and fauna and the impact of exhaust gas and wastewater from the facility in operation on the quality of air and water). We also adopted environmental conservation measures against air pollution, noise, vibration, and wastewater in order to further reduce the environmental impact of the project.

Also, in the Himeji Natural Gas Power Plant construction project, which Himeji Natural Gas Power Generation Co., Ltd., a wholly owned subsidiary of Osaka Gas, is implementing, an assessment process has been completed in compliance with the Environmental Impact Assessment Act.

Scenes Tsukaguchi

As of July 31, 2023, 31 properties have introduced local biodiversity-friendly planting. (including properties for sale and for rent)



054

Biodiversity-conscious initiatives at the Scenes Tsukaguchi condominium selected for the 10th ABINC Certification and Good Design Award 2020

In February 2021, Scenes Tsukaguchi, a condominium in Amagasaki City, Hyogo Prefecture, developed by Osaka Gas Urban Development Co., Ltd., acquired the 10th Ikimono Kyosei Business Establishment *1 certification organized by the Association for Business Innovation in harmony with Nature and Community (ABINC)*2.

The ABINC certification aims to foster harmony between nature and human beings in business activities. ABINC conducts a third-party assessment of biodiversity-conscious initiatives to create, manage and use green spaces, and it certifies eligible business sites as "Business Sites in Harmony with Nature." Osaka Gas Urban Development constructed Scenes Tsukaguchi while implementing biodiversity-conscious initiatives in cooperation with experts, including those from the Museum of Nature and Human Activities, Hyogo. On the condominium site, native plant species, such as the bamboo-leaf oak and the sawtooth oak, were planted to create green spaces in consideration of local vegetation. These green spaces were designed to create a network with other small green spaces dotted nearby and help birds and butterflies find places to inhabit. In addition, seedlings thinned in the planting management process on land owned by the Daigas Group were transplanted to the condominium site to help preserve the genes of plant species native to the Rokko mountains in Hyogo prefecture.

Scenes Tsukaguchi also won the Good Design Award 2020 organized by the Japan Institute of Design Promotion. Following the Good Design Award 2016, this was the second time that Osaka Gas Urban Development had won the same award. The 2020 award came to

the company in recognition of its success in facilitating interactions between the condominium and the neighborhood and creating a linkage between residents and the local community by designing the condominium to be open under the concept of "Re:CONNECT," and in fostering communication between people from different areas or age groups in the living environment abundant with rich natural features by building three gardens with different themes on the condominium site.



*1 "Ikimono Kyosei Business Establishment" (lit. "Business Sites in Harmony with Nature") is the registered trademark of the Japan Business Initiative for Biodiversity (JBIB).



Governance

Scenes Tsukaguchi

Social

Development of Environmental Technology

Principle and Outline

The Daigas Group views technology as the foundation for its corporate competitiveness and views research and development as one of its most important strategies for differentiating itself from the competition. While accelerating low-carbon transitions through development of technologies contributing to the reduction of CO₂ emissions, we take on the challenge of technical research and development for the decarbonization of our gas and electricity. We will actively tackle a wide range of subjects, from the advanced use of natural gas to the further utilization of renewable energy and the research and development of gas decarbonization technologies such as methanation, to accelerate development of technologies that will contribute to achieving carbon neutrality.

Development of New Technologies that Contribute to Low-Carbon/Carbon-Neutral Solutions

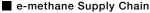
The Daigas Group believes that "e-methane,*" which is synthesized from hydrogen produced using renewable energy and CO₂, is the key to making city gas carbon-neutral. The Group is working on establishing a variety of methanation technologies toward full-scale introduction of "e-methane" in 2030. Moreover, we are promoting development of technologies that contribute to further low-carbon/carbon-neutral solutions by making use of the gas synthesis/catalyst technology, combustion technology, and material technology that Osaka Gas has developed so far. The Company has developed a variety of natural gas combustion technologies tailored to our customers' uses, and it is now leveraging that know-how to develop hydrogen and ammonia combustion technologies. Such efforts include development of a small ammonia engine system in cooperation with Toyota Industries Corporation. The Company is also working on the development of chemical looping combustion technology as a technique for producing carbon-neutral hydrogen and electricity from biomass. In addition to energy, Osaka Gas also develops and sells SPACECOOL, a radiative cooling material. The Carbon Neutral Research Hub of Osaka Gas conducts these research and development projects, disseminates information, and forms business alliances. To further accelerate these efforts, we are establishing a new research and development base in the Torishima district of Osaka City, with full-scale operations scheduled for FY2026.3.

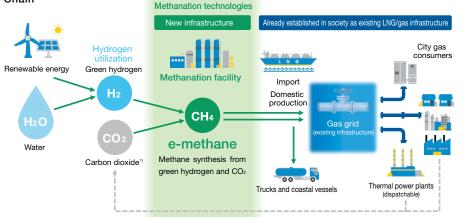
*Synthetic methane produced from non-fossil energy sources, such as green hydrogen, is called "e-methane".

"e-methane"-the key to low-carbon/carbon-neutral solutions created by methanation technology

"e-methane," which is produced by recycling CO2 otherwise emitted into the atmosphere and synthesizing it with hydrogen, is a carbon-neutral hydrogen carrier.

Since "e-methane" has almost the same composition as city gas, existing city gas infrastructure and combustion equipment at customers' sites can be used as is, enabling seamless decarbonization during the transition period and advantageously reducing the cost of its social implementation.





Carbon recycling (CCU*2) = No increase in atmospheric CO2

*1 Biogenic CO_2 and possibly CO_2 derived from DAC (Direct Air Capture: a technology used to capture and remove CO_2 directly from the atmosphere) might be utilized in the future.

*2 Carbon dioxide Capture and Utilization

055

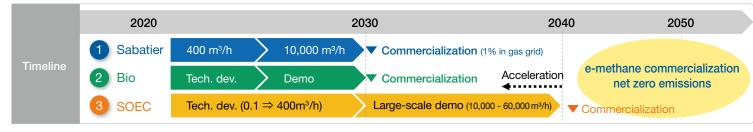
056

Efforts to establish three methanation technologies to enable the introduction of "e-methane"

In addition to working to scale up the existing technology, Sabatier methanation, we aim to commercialize biomethanation, a locally produced and locally consumed energy generation technology, and to achieve early introduction of highly efficient SOEC methanation, an innovative technology.

- Sabatier methanation*1 (existing technology): Scaled up and implemented in society at an early stage
- **2** Biomethanation*² (innovative technology): Produce and use energy locally for local consumption
- **3** SOEC methanation*³ (Innovative technology): Reduce cost by enhancing energy efficiency

Roadmap for Social Implementation of Methanation Technology



*1 CO₂ conversion by a catalytic reaction with hydrogen derived from renewable energy, etc. to synthesize methane.

*2 Technology that uses biological reactions to synthesize methane from CO_2 and hydrogen

*3 Use of SOEC equipment to electrolyze water and CO2 into hydrogen and carbon monoxide using renewable energy, etc., and then synthesize methane by catalytic reaction of the hydr ogen and carbon monoxide.

Development of chemical looping combustion technology for simultaneous production of hydrogen, electricity and CO₂

Osaka Gas is working on the development of chemical looping combustion (CLC) technology, which produces hydrogen, electricity, and CO_2 by leveraging the redox action of iron oxide. CLC technology circulates iron oxide to have it react with fuel, water, and air, through which hydrogen, electricity, and CO_2 are produced simultaneously. The fuel may be coal or biomass. When carbon-neutral biomass fuel is used, this technology is expected to produce or supply green hydrogen, electricity, and biomass-derived CO_2 .

Meanwhile, there has been no implementation example of CLC technology aimed at producing hydrogen using biomass as fuel. For commercialization, it is necessary to solve technical issues such as elemental technology development toward the establishment of system design technology and process verification.

Osaka Gas aims to utilize this technology to produce and supply green hydrogen using biomass as fuel, helping customers achieve carbon neutrality.

Our Vision for the Practical Application of CLC Technology



Social

057

Radiative cooling material SPACECOOL[®], a new product, by SPACECOOL Inc. —Also contributing to realizing a decarbonized society with world-class cooling performance—

SPACECOOL[®], developed by Osaka Gas and manufactured and sold by SPACECOOL Inc., is a radiative cooling material with zero-energy cooling capability. By releasing heat into space under direct sunlight, it lowers the temperature^{*1} below the outside temperature without using energy. It has the potential of contributing to low-carbon or carbon-neutral solutions for society as a whole.

A demonstration test conducted by Osaka Gas found that the surface temperature of the material was up to about $6^{\circ}C^{*2}$ lower than the outside air temperature under direct sunlight, realizing world-class^{*3} cooling performance.

Using the material, two types of products (film and canvas) have been developed. The material is expected to be deployed as products for implementing measures against global warming, achieving energy conservation and ensuring cooling comfort. Potential specific applications vary widely, including canvas-covered structures and container warehouses.

The material was selected for the environmental technology exhibition at the Japan Pavilion of the 27th Conference of the Parties to the United Nations Framework Convention on Climate Change (COP27), which was held in Egypt from November 7 to November 18, 2022. SPACECOOL demonstrated the material at physical and virtual exhibitions. At the exhibitions, people from various countries facing heat issues showed a lot of interest in the material.

In the future, we would like to promote the spread of this material both domestically and internationally and contribute to the realization of a low-carbon or carbon-neutral society.

- *1 This has been achieved by using Osaka Gas's proprietary optical control technology to develop a material design that reduces the solar heat input and increases heat dissipation through thermal radiation.
- *2 The temperature was measured at Osaka Gas Energy Technology Laboratories in Konohana-ku, Osaka (ambient temperature at the time of measurement: approximately 35°C). The temperature on the reverse side of a steel sheet covered with the radiative cooling material was measured.
- *3 The survey was conducted by Osaka Gas, based on published papers.



Radiative cooling material (thin film material)